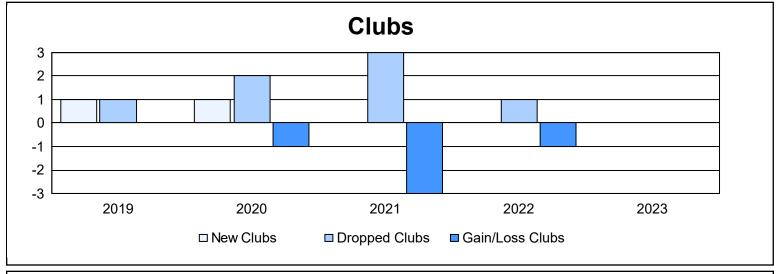
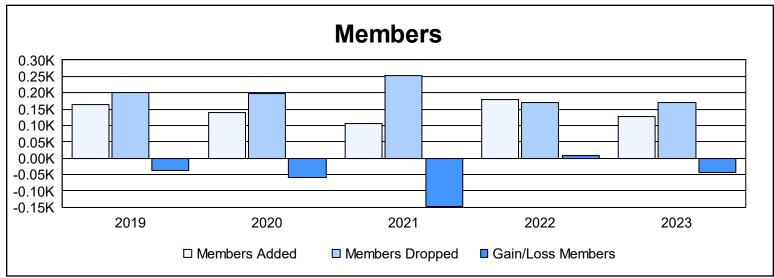
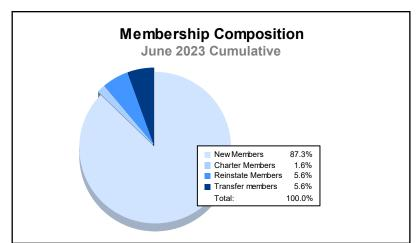
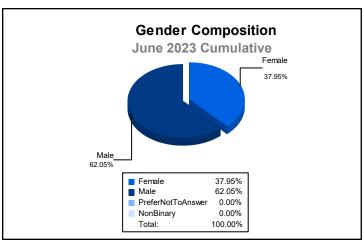
District 22 W As of June 2023 Cumulative

| Year | New Clubs | Dropped Clubs | Gain/ Loss Clubs | New Members | Charter Members | Reinstate Members | Transfer Members | Total Member Added | Total Members Dropped | Gain/ Loss Members |
|-----------|--------------|------------------|------------------------|----------------|--------------------|----------------------|---------------------|--------------------------|-----------------------------|--------------------------|
| 2018-2019 | 1 | 1 | 0 | 114 | 26 | 8 | 16 | 164 | 202 | -38 |
| 2019-2020 | 1 | 2 | -1 | 80 | 41 | 2 | 16 | 139 | 198 | -59 |
| 2020-2021 | 0 | 3 | -3 | 78 | 11 | 7 | 9 | 105 | 252 | -147 |
| 2021-2022 | 0 | 1 | -1 | 164 | 1 | 7 | 6 | 178 | 169 | 9 |
| 2022-2023 | 0 | 0 | 0 | 110 | 2 | 7 | 7 | 126 | 169 | -43 |
| Average | 0 | 1 | -1 | 109 | 16 | 6 | 11 | 142 | 198 | -56 |









MBR0065 Page 2 of 2 5/10/2024 0:27:17PM